

Vision Zero Action Plan

Dallas City Council January 5, 2022

Ghassan "Gus" Khankarli, Ph.D. P.E., Director, Department of Transportation

> Kathryn Rush, AICP, Chief Planner Department of Transportation

Presentation Overview



- 1. Purpose
- 2. Background
- 3. Vision Zero Action Plan Development
- 4. The State of Traffic Safety in Dallas
- 5. Focus Areas for the Vision Zero Action Plan
- 6. Draft Recommendations
- 7. Cost Implications
- 8. Next Steps
- 9. Discussion/Feedback





Purpose



 Brief City Council on proposed recommendations for the Vision Zero Action Plan and solicit feedback.





Background



City Council Vision Zero Resolution 19-1583

- Committed the City to a goal of **ZERO traffic fatalities** and a 50% reduction in severe injuries by 2030.
- Directed the City Manager to:
 - Develop a Vision Zero Action Plan by December 2021
 - Convene a Vision Zero Task Force that will collaborate with city departments on the development of a Vision Zero Action Plan
 - Direct city departments to participate in Vision Zero Action
 Plan development, implementation, and evaluation



Background



Introduction to Vision Zero

- A recognized strategy to eliminate traffic fatalities.
- Based on the belief that no loss of life is acceptable and that all traffic fatalities and severe injuries are preventable.
- 5 Es approach: Engineering, Enforcement, Education, Evaluation, Equity.

TRADITIONAL APPROACH

Traffic deaths are INEVITABLE

PERFECT human behavior

Prevent COLLISIONS

INDIVIDUAL responsibility

Saving lives is **EXPENSIVE**

VISION ZERO

Traffic deaths are **PREVENTABLE**

Integrate **HUMAN FAILING** in approach

Prevent FATAL AND SEVERE CRASHES

SYSTEMS approach

Saving lives is **NOT EXPENSIVE**





Photo courtesy: Vision Zero Network

Vision Zero Action Plan Development



Project Initiation

Crash Data Analysis

Best Practice Solutions Research Existing
Programs
& Practices
Review

Draft Recommendations Draft and Finalize Action Plan

VZ Task Force

TRNI

Briefing

Task Force

VZ

Public Input Phase 1 VZ Sub-Committees

VZ Task Force

Council Briefing

TRNI Briefing T WE ARE HERE

Public Input Phase 1 (Summer 2021)

- Public survey and interactive comment map
- 1,692 survey responses

Public Input Phase 2 (Fall 2021)

- Two virtual public meetings.
- Online survey closed December 3rd.
- 921 survey responses.

Public Input Phase 2



Vision Zero Action Plan Development



Vision Zero Task Force

City Departments:

- Transportation
- Public Works
- Police
- Fire-Rescue
- Data Analytics
- Budget Office

External Agencies:

- Dallas County Sheriff's Office
- Dallas County Health and Human Services
- TxDOT
- NCTCOG

- Baylor University
 Medical Center
- Parkland Injury
 Prevention Center
- Children's Medical Center
- Mothers Against Drunk
 Driving
- AARP
- BikeDFW





The State of Traffic Safety in Dallas



Dallas has the second highest traffic fatality rate among the 15 most populous cities in the U.S.

(Traffic deaths per 100,000 people; 5-year average rate from 2015-2019)

	I. Jacksonville, FL	15.79	9. Los Angeles, CA	6.71
2	2. Dallas, TX	14.11	10. San Diego, CA	6.34
3	3. Phoenix, AZ	13.71	11. Philadelphia, PA	6.09
_	1. Fort Worth, TX	10.84	12. San Jose, CA	6.00
Ę	5. San Antonio, TX	10.53	13. Chicago, IL	4.90
6	6. Houston, TX	10.07	14. San Francisco, CA	3.52
7	7. Austin, TX	9.08	15. New York, NY	2.56
8	3. Columbus, OH	7.02	National Rate	11.22

A traffic fatality is 1.27 times more likely to occur in Dallas than in Fort Worth.

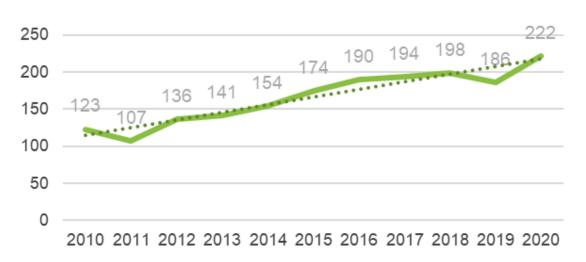


The State of Traffic Safety in Dallas



Traffic fatalities in Dallas have increased by 80% since 2010.

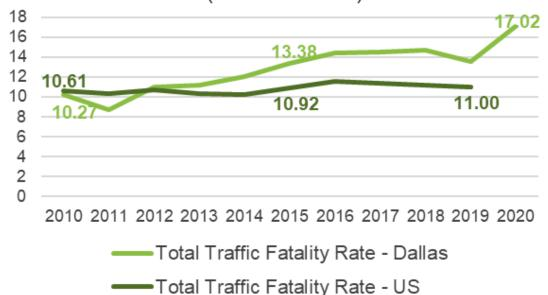
Change in Traffic Fatalities, 2010-2020 (City of Dallas)



Total Traffic Fatalities

Even accounting for population increase, Dallas' fatality rate is increasing much faster than the national average.

Change in Traffic Fatality Rate, 2010-2019 (fatalities per 100k population) (Dallas vs U.S.)





Note: 2020 national fatality rate was not yet available as of time of publishing. Sources: TxDOT, Crash Records Information System, 2019-2020; National Highway Traffic Safety Administration, Annual Traffic Safety Facts, 2010-2019; 2020 Decennial Census



- Focus Areas: Factors and locations that account for the highest percentage of fatal and severe crashes in Dallas.
- Why: Provide a framework for the Vision Zero Action Plan.
 Should be addressed first to have the greatest impact on reaching Vision Zero.
- How: Identified through a crash data analysis and the first Vision Zero public survey, with additional input from the Vision Zero Task Force.

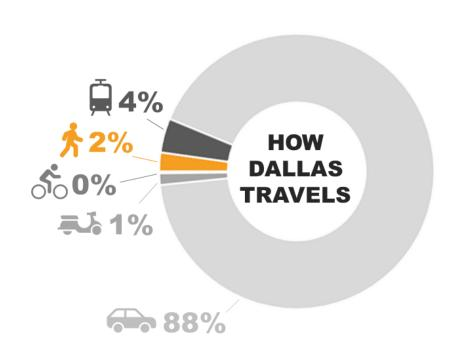
Some of the Geographic Focus Areas are in the process of being addressed through various programs such as TxDOT's Highway Safety Improvement Program.

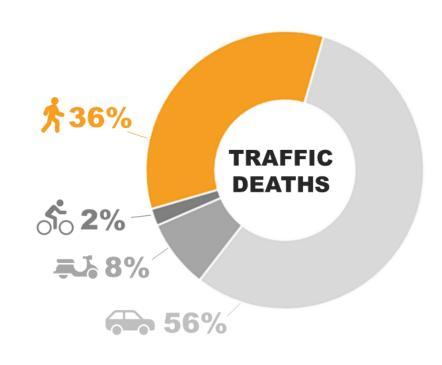




Topic Focus Areas

1. Pedestrian-Involved Crashes (36% of severe crashes)









Topic Focus Areas

- 1. Pedestrian-Involved Crashes (36% of severe crashes)
- 2. Speeding/Unsafe Travel Speeds (19%)







Topic Focus Areas

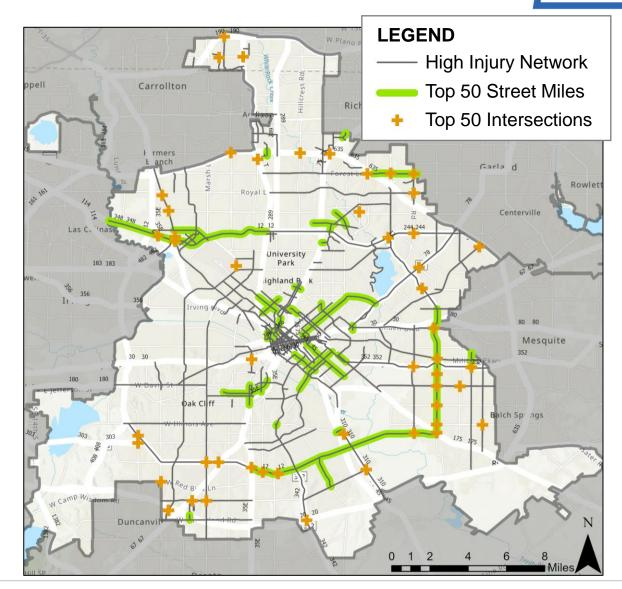
- 1. Pedestrian-Involved Crashes (36% of severe crashes)
- 2. Speeding/Unsafe Travel Speeds (19%)
- 3. Under the Influence (14%)
- 4. Not Using Proper Restraints (Seat Belt, Car Seat) (16%)
- 5. Left-Turn Crashes (10%)
- 6. Red Light Running (10%)
- 7. Distracted Driving (only 5% in crash data, but a top priority in the survey)





Geographic Focus Areas

- High Injury Network (HIN): streets where a disproportionate number of severe crashes have occurred.
- In Dallas, 8% of streets (non-freeways) account for 60% of severe crashes.
- Of the roadways that account for the remaining 40%:
 - 15% of severe crashes were on other streets (non-freeways)
 - 25% were on freeways

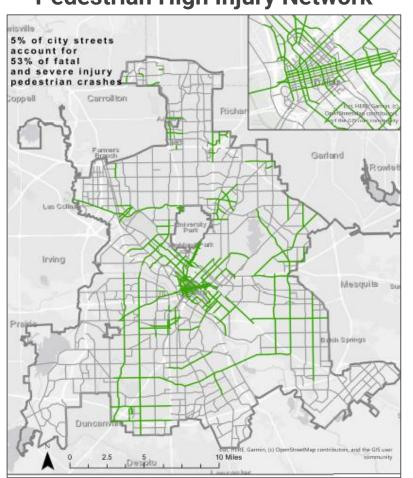




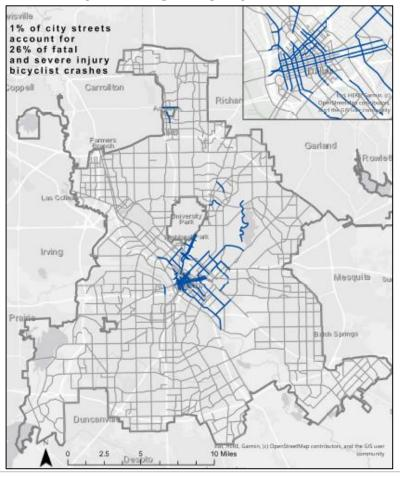


Geographic Focus Areas

Pedestrian High Injury Network



Bicycle High Injury Network





Recommendations



Outline:

- 1. Overall Themes
- 2. Engineering
- 3. Enforcement
- 4. Education
- 5. Coordination & Legislation
- 6. Equity
- 7. Evaluation

Focused on 5-year timeframe. The Action Plan should be re-evaluated and updated after 5 years.



Recommendations



Overall Themes

- Work across departments and agencies and take a comprehensive approach to improving safety using the 5 Es.
- Use data to determine priorities. Direct engineering, enforcement, and education resources to high injury locations.
- Manage speeds to safe levels, as determined through engineering studies that incorporate local conditions.
- Focus on equity.
- Create a culture of safety within the city and the public at large.





Things we are already doing:

- Adding backplates with reflective borders to traffic signal heads
- Implementing complete streets projects
- Implementing the priorities in the Sidewalk Master Plan
- Updating the existing Bike Plan
- Seeking funding through TxDOT's HSIP calls for projects



Source: Christopher Connelly, KERA





Lower-Cost, Quick-Build **Improvements**



Signal Backplates with Reflective **Borders**



Appropriate Speed Limits for All Road Users*



Yellow Change Interval Adjustment



Crosswalk Visibility Enhancements*



Lighting*

Leading

Interval

Pedestrian



Rectangular Rapid Flashing Beacons*



Bike Lane Striping

Lower-Cost Capital Improvements



Raised Crosswalks on Local & Collector Roads*



Medians and Pedestrian Refuge Islands*



Sidewalks & Walkways*

*Dependent on resource availability

Major Capital Improvements



Traffic Signal



Pedestrian **Hybrid Beacon**



Left- and Right-Turn Lanes



Corridor Access Management



Roundabouts



Road Diets (Road Reconfiguration)





Department of Transportation

	Action Item	Target	Focus Areas
1	Conduct engineering safety evaluations for streets on the High Injury Network (HIN).	Avg. 5 corridors on the HIN/year	All
2	Implement lower-cost, quick-build Vision Zero safety improvements.	Avg. 5 corridors on the HIN and 15 intersections/year	All
3	Establish a pipeline of capital projects and seek funding.	Ongoing	All
4	Increase speed data collection and analysis.	Ongoing	Speeding
5	Conduct a citywide evaluation of speed limits and recommend changes to City Council.	Complete by end of 2023	Speeding
6	Implement speed humps/cushions or raised crosswalks on local residential streets, distributed equitably based on need.	4 locations/year	Speeding, Pedestrians
7	Install new or improved pedestrian crossings at locations identified by data as having pedestrian safety issues.	3 locations/year	Pedestrians



Department of Transportation (continued)

	Action Item	Target	Focus Areas
8	Continue to enhance maintenance of street markings.	Restripe 33%/year	All
9	Coordinate with TxDOT on making safety improvements along state roadways. Seek funding from external sources.	Ongoing	All
10	Promote safe, active transportation around schools.	3 SRTS plans/year	Pedestrians
11	 Adopt new policies, procedures, and standards. a. Setting Speed Limits: recommend standard method that supplements TMUTCD guidance; consider various factors as recommended by FHWA. b. Speed Limit Signs: supplement TMUTCD guidance in creating standards for the placement and spacing of signs. c. Mid-block Pedestrian Crossing Criteria: supplement the TMUTCD guidance on when to implement new crossings and what types of improvements to provide based on context. d. Update the 2011 City of Dallas Traffic Barricade Manual. e. Update City signal/streetlight standards. 	Complete by end of 2023	Speeding, Pedestrians





Department of Public Works

	Action Item	Target	Focus Areas
1	Implement major Vision Zero capital safety projects.	10 projects by 2026	All
2	Fund and implement priority sidewalks in the Sidewalk Master Plan.	In accordance with goals in adopted plan	Pedestrians
3	 Adopt new policies, procedures, and standards. a. Revise the Street Design Manual to prioritize mitigating and reducing severe injury crashes throughout the design process. b. Add a toolbox in the Street Design Manual of proven safety treatments that should be considered as part of private and public projects. c. Re-evaluate driveway standards (number and spacing). d. Create standard construction and marking details for pedestrian refuge islands at mid-block and intersection locations, to increase the use of this proven countermeasure. 	Complete by end of 2023	All





City Manager's Office

	Action Item	Target	Focus Areas
1	Clarify the duties of the City Engineer and the City Traffic Engineer in the City Code, when it comes to responsibility for and authority over conducting multi-modal safety evaluations, evaluating and recommending changes to speed limits, approving traffic and speed control measures, approving driveway connections to streets, and making recommendations to City Council on proposals for major changes to street operations.	Complete by end of 2022	All



Recommendations: Enforcement



Things we are already doing:

- DPD has a dedicated traffic enforcement squad within DPD made up of 25-30 motorcycle officers.
- Court & Detention Services has a diversion program to provide alternatives to traffic fines.







Recommendations: Enforcement



Dallas Police Department

	Action Item	Target	Focus Areas
1	DPD Traffic Unit and specialized Patrol Units will elevate the enforcement of the most dangerous driving behaviors including at high injury locations, as determined through Vision Zero analysis.	2022	All
2	Conduct high-visibility enforcement by DPD Traffic Unit and specialized Patrol Units along HIN corridors.	6 HIN corridors per quarter	All
3	Evaluate Texas STEP grant funding options to merge with Vision Zero.	FY 2022-2023	Speeding
4	Provide consistent levels of enforcement across all DPD Divisions, as feasible.	Ongoing	All
5	Conduct education prior to intensified enforcement (e.g., using variable message signs and speed feedback trailers).	Ongoing	All
6	Work with Courts to create graduated penalties for repeat offenders who engage in dangerous driving behavior.	2023	All



Recommendations: Enforcement



Dallas Police Department

	Action Item	Target	Focus Areas
7	Address challenges to successfully enforcing speed limits.a. Provide officer training on SEC. 28-43 of the Dallas City Code.b. Continue coordinating with Department of Transportation and Courts.	2023	Speeding
8	Address challenges to enforcing Failure to Yield to Pedestrians violations. Provide officers with training on SB 1055.	2022	Pedestrians
9	Increase officer training on immediate and advanced crash investigation.	Ongoing	All
10	Practice what we preach. Incorporate Vision Zero materials and safe driving behavior training in cadet officer safety training.	2023	All
11	Expand and make permanent DPD's Driving While Intoxicated squad as the Department's staffing increases.	2023	Under the Influence
12	Convene monthly meetings between DPD, City of Dallas Prosecutors, and Chief City Administrative Judge (and his/ her judges) to discuss fair and equitable enforcement practices.	Ongoing	All



Recommendations: Education



Things we are already doing:

- DPD Youth Outreach, Car Seat Safety Inspections, Safety Information, Safety & Health Fairs
- DDOT participation in outreach programs to schools and events





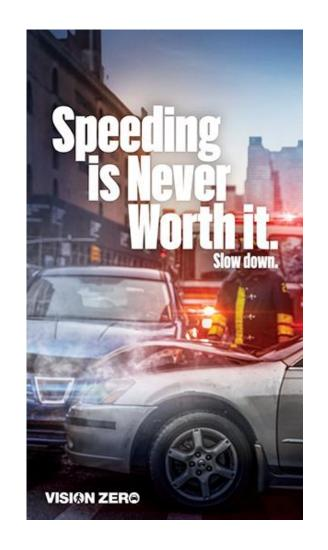


Recommendations: Education



Communications, Outreach & Marketing

	Action Item	Target	Focus Areas
1	Align all traffic safety education and outreach efforts in the city under the Vision Zero umbrella. Create a branded toolkit to ensure consistency across education and outreach efforts.	2022	All
2	Develop and implement a safety education campaign aimed at reducing speeding, failure-to-yield, and drunk and distracted driving.	2023	All
3	Increase awareness about the new state law SB 1055, "Stop for Pedestrians."	2022	Pedestrians
4	Increase Vision Zero awareness using City-owned and controlled channels.	Ongoing	All
5	Work with school districts to implement traffic safety education in schools.	2026	All





Recommendations: Legislation & Coordination

Office of Government Affairs

	Action Item	Target	Focus Areas
-	Work with other cities in Texas to effectuate lowering prima facie speed limits for residential streets to 25mph.	2023	Speeding

Department of Transportation

	Action Item	Target	Focus Areas
1	Convene regular meetings of the Vision Zero Task Force to guide the initiation and monitor the implementation of the Action Plan through 2025. Additional meetings that are recommended on a monthly basis.	4 meetings/year	All
2	Convene regular meetings between DDOT and DPD to review fatality reports.	4 meetings/year	All



Recommendations: Evaluation



Office of Data Analytics & Business Intelligence

	Action Item	Target	Focus Areas
1	Publish an annual Vision Zero progress report and/or create a dashboard to track progress and update at least annually.	2023, 2024, 2025, 2026	All
2	Continue quarterly fatal and severe crash pattern data evaluation.	Ongoing	All
3	Compare hospital data and police crash reports to determine if under- counting of low-income or minority populations is occurring in the police report data.	2023, 2024, 2025, 2026	All
4	Create an online, interactive map of the HIN and safety improvement projects.	2022	All
5	Update the High-Injury Network using 2017-2021 crash data.	2023	All



Recommendations: Evaluation



Department of Transportation

	Action Item	Target	Focus Areas
1	Develop metrics for evaluating safety projects and conduct before and after studies to assess their effectiveness.	2022 and 2023	All

City Manager's Office

	Action Item	Target	Focus Areas
1	Add Vision Zero traffic safety performance measures to Dallas 365 and Annual Budget performance measures for DPD and DDOT.	2022	All



Recommendations: Evaluation



Evaluation Measures:

- 1. Annual number of fatal and severe crashes, on average, over the past five years. Change from the 2015-2019 five-year average
- 2. Number of annual traffic deaths, severe injuries, fatal crashes, and severe injury crashes on non-limited access roads, by mode and race/ethnicity.
- 3. Number of locations on the High Injury Network that have received Vision Zero safety treatments.
- 4. Miles of new sidewalk.
- 5. Number and percentage of traffic citations and warnings given for the most dangerous driving behaviors (speeding, failure-to-yield to pedestrians, running red lights, driving under the influence, distracted driving).
- 6. Number of streets on the HIN that received High Visibility Enforcement.
- 7. Awareness of Vision Zero.
- 8. Number of schools receiving transportation safety education.



Cost Implications of Recommendations



- Annual Cost:
 - 3.5 FTE for Engineering
 - \$750,000 for low-cost, quick-build improvements (including \$100,000 for pedestrian crossing enhancements)
 - \$100,000 to increase speed data collection and analysis
- Additional Costs in FY 2023:
 - Funding for study of speed limits citywide
 - Funding for consultant to develop safety education campaign
- Additional Costs in Future Fiscal Years:
 - Estimate \$30 million will be needed as part of future bond



Next Steps



- Finalize Vision Zero Action Plan.
- City Council adoption of the Vision Zero Action Plan in Spring 2022.



Discussion/Feedback



General questions/comments/feedback





Vision Zero Action Plan

Dallas City Council December 15, 2021

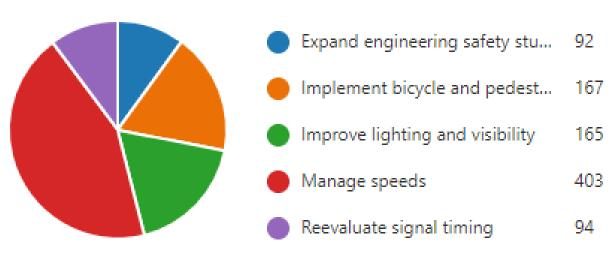
Ghassan "Gus" Khankarli, Ph.D. P.E., Director, Department of Transportation


> Kathryn Rush, AICP, Chief Planner Department of Transportation

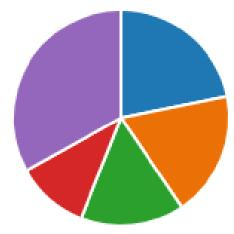
Public Input: Survey #2



With regards to making physical improvements to roadways, what should the city's top priority be to improve safety?







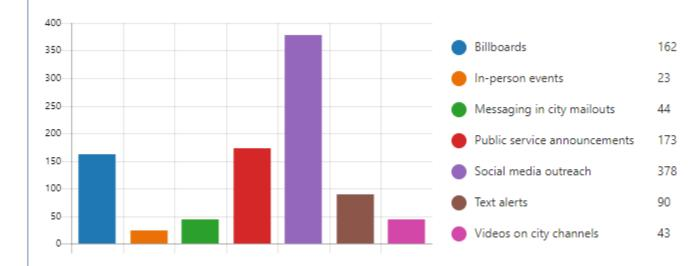
With regards to enforcement, what should the city's top priority be?



Public Input: Survey #2



With regards to education and outreach, what should the city's top priority be?





What do you think is the most effective way to increase awareness of Vision Zero and traffic safety?



Background



