

USDA National Retail Report - Chicken

Fri. Mar 17, 2023

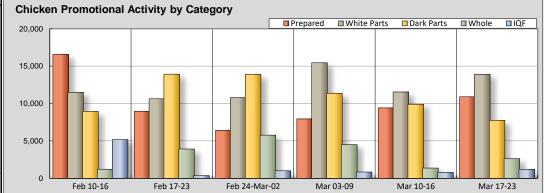
Advertised Prices for Chicken to Consumers at Major Retail Supermarket Outlets during the period of 03/17 thru 03/23.

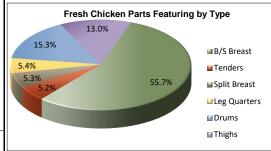
(prices in dollars per pound, fresh tray-pack product unless otherwise noted)

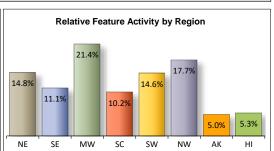
		NATIONAL SUMMARY												
		THIS V		1	T WEEK	LAST	YEAR							
		11110 V	· LLIX	LAU	· WLLIX									
Fea	iture Rate 1/	69.9% of 29,2	200 outlets	65.5% of 2	29,200 outlets		of 29,200 tlets							
Spe	ecial Rate 4/	12.2			2.9%		5%							
Act	ivity Index ^{2/}	36,3			3,046		,066							
WHOLE		Stores /3 Wtd A		Stores /3 W	,	Stores /3 Wi	•							
	bagged fryer	2,193	1.37	822	1.40	1,073	1.56							
	cut-up fryer	96	2.31			154	1.64							
	bagged roaster	342	1.29	468	1.56	158	1.64							
	Cornish (frs/frz)			80	1.80	13	2.99							
PARTS:	, ,													
Bnls/Sk	nls Breast													
	regular pack	2,534	3.11	2,361	3.53	1,684	3.14							
	value pack	6,014	2.48	5,719	2.37	6,023	2.13							
	thin sliced	101	3.02	1,746	3.02	16	3.88							
	marinated	477	6.34	26	3.68	49	4.59							
Breast 1	Tenders													
	regular pack	307	4.24	55	3.01	692	3.80							
	value pack	545	3.04	229	3.19	4,598	3.46							
Split, br	n-in Breast													
	regular pack		1.70	265	1.56	102	2.21							
	value pack		1.79	17	0.99	541	1.54							
Whole V		3,061	2.43	1,124	2.30	316	3.51							
Leg Qua		457	1.08	244	1.16	261	0.84							
	tray pack bagged	_	0.93	1,635	0.65	852	0.65							
Legs	baggoa	120	0.00	120	1.19	342	1.00							
Thighs					-									
	regular pack	271	1.26	105	1.16	272	1.37							
	value pack	1,862	1.42	2,047	1.17	3,833	1.13							
Drumsti														
	regular pack		1.22	491	1.20	694	1.75							
Dula/Ch	value pack	1,663	1.26	3,325	1.05	9,211	1.04							
Bnis/Sk	nls Thighs regular pack	361	2.78	39	4.99	304	2.91							
	value pack	1,847	2.39	1,900	2.32	642	2.68							
9-рс Со		,-		,										
d	lrum-thigh-breast			11	0.89									
	drum-thigh-wing													
	B/S Breast	318	4.75	154	5.15	77	3.63							
_	Tenders	161	4.82	67	3.19	77	3.63							
គ្ន	Wings	390	2.42	309	2.29	123	3.82							
	Party Wings	316	3.29	273	2.86	35	5.20							

This Week's Chicken Feature Highlights

A slight increase in the Activity index, incentives to purchase remains about the same. St. Patrick's Day interest prominence dwindled as the week progressed. Lenten offerings continue to have a strong hold on retailers' attention. Bagged whole birds make a strong entrance back to the meat case and at slightly lower prices. B/S breasts also increased offerings this week, pricing increases on bulk packs, the best deals are where small packs are shown. Tenders, wings, and split breast creep higher. Thighs and drums raise levels where value packs are offered. IQF again take a break this week. The deli continues to climb in volume, March madness has a strong hold on tournament viewers. Specialty and Organics made a good run at consumers last week, they will try again when the month is new.







All report information gathered from publicly available sources including store circulars, newspaper ads, and retailer websites.

1/ Feature Rate: the amount of sampled stores advertising <u>any</u> reported chicken item during the current week, expressed as a percentage of the total sample. 2/ Activity Index: a measure of the absolute frequency of feature activity equal to the total number of stores for each advertised chicken item (e.g., a retailer with 100 outlets featuring 3 chicken items has an activity index of 300). 3/ Stores/Avg: the total number of advertising outlets and the weighted average price weighted by the respective number of outlets. Special Rate: the percentage of sampled stores with a no-price promotion (e.g., buy 1, get 1 free, etc.)

Source: USDA Livestock, Poultry, & Grain Market News;

(404) 562-5850 Email: Atlanta.lpgmn@ams.usda.gov 1 of 7

http://www.ams.usda.gov/market-news/livestock-poultry-grain;



USDA National Retail Report - Chicken
Advertised Prices for Chicken to Consumers at Major Retail Supermarket Outlets during the period of 03/17 thru 03/23.

(prices in dollars per pound, fresh tray-pack product unless otherwise noted)

			NORTHEAST U	J.S.			SOUTHEAST U	l.S.			MIDWEST U.S	3.	
		(CT,DE,M	A,MD,ME,NH,NJ,	NY,PA,RI,\	/T)	(AL,FL	,GA,MS,NC,SC,T	N,VA,WV)		(IA,IL,IN,	KY,MI,MN,ND,NE	OH,SD,W	/I)
Featur	re Rate 1/		of 5,500 sample		,		of 7,400 sample			1	of 6,100 sample		,
	al Rate 4/		tores w/ no-price		ns		tores w/ no-price		ons		ores w/ no-price		ons
-	y Index ^{2/}		activity Index = 5	•			Activity Index = 3	•			ctivity Index = 6	•	
7.0	y maox	Price Range	ioning mack = c	Stores \	Vtd Ava	Price Range	ioning mack = c	Stores V	Vtd Ava	Price Range	carrily mack = c	Stores \	Wtd Ava
WHOLE BIR	RD:	3.			! /				! /				4/
	bagged fryer	1.69		189	1.69	1.29 - 1.69		476	1.30	0.99 - 1.79		643	1.44
	cut-up fryers					1.98		30	1.98	2.29 - 2.49		66	2.46
b	agged roaster	1.29		266	1.29	1.29		76	1.29				
C	Cornish (frs/frz)												
PARTS:		Processor Brand	Store Brand	Stores V	Vtd Avg	Processor Brand	Store Brand	Stores V	Vtd Avg	Processor Brand	Store Brand	Stores	Wtd Avg
Bnls/Sknls	Breast												
	regular pack	2.39	1.99 - 2.49	290	2.45	2.49	2.99	510	2.98	2.48 - 3.99	2.49 - 3.99	580	3.15
	value pack		1.89 - 3.99	1,272	2.45	2.68 - 2.99	1.47 - 3.99	569	2.55	1.99 - 2.99	1.29 - 2.99	1,476	2.04
	thin sliced marinated										3.99 3.99 - 7.99	14 386	3.99 6.69
Breast Tend											3.99 - 7.99	300	6.69
Dieast Tent	regular pack		3.99 - 4.49	203	4.32		2.29	17	2.29		4.29	33	4.29
	value pack	2.99	1.99 - 3.99	384	3.20	1.99	2.29	69	1.99	1.99		21	1.99
Split, bn-in		2.99	1.99 - 3.99	304	3.20	1.99		09	1.55	1.99		21	1.55
Spiit, bii-iii	regular pack		1.79	66	1.79		1.79 - 1.98	16	1.91		1.49	45	1.49
	value pack	1.79	1.79	118	1.79		1.79 - 1.90	10	1.91		1.49	45	1.49
Whole Wing		1.99	1.89	174	1.95		1.47 - 1.99	105	1.83	1.80 - 2.80	1.69 - 4.99	1,331	2.22
Leg Quarte	rs												
	tray pack	0.99 - 1.49	0.99	270	1.13	0.99		23	0.99		1.49	14	1.49
	bagged						0.77	83	0.77		0.49 - 0.69	137	0.63
Legs Thighs													
illigilis	regular pack	1.49		73	1.49		0.78 - 1.29	36	1.15	0.99 - 1.49	1.29	59	1.14
	value pack	1.49	0.99 - 1.59	726	1.26		1.49 - 1.66	16	1.55	1.49 - 1.59	0.79 - 1.59	452	1.37
Drumsticks	•												
	regular pack	1.49	0.79 - 1.29	401	1.26		0.78 - 1.29	261	1.04	1.49	1.29	23	1.39
D 1 (0)	value pack	1.49	0.99 - 1.59	788	1.26		0.79 - 1.66	55	1.01	1.28 - 1.59	0.79 - 1.79	254	1.33
Bnls/Sknls	Thighs regular pack	3.29		62	3.29	3.98	2.49	78	3.77		2.49	33	2.49
	value pack	5.29	2.29	339	2.29	3.90	2.29 - 2.49	440	2.33		2.29	643	2.49
9-pc Combo							: 0						
dru	m-thigh-breast												
dı	rum-thigh-wing									<u> </u>			
	B/S Breast					2.79 - 3.19		73	3.16		4.99	94	4.99
=	Tenders					3.19		67	3.19		5.99	94	5.99
គ្គ	Wings	2.00	2.25 - 2.66	278	2.26	2.20	2.66	13	2.26	3.69	2.00	10	3.69
	Party Wings	2.00	2.23 - 2.00	62	2.74	2.20	2.00	'3	2.20	2.99 - 3.19	3.19 - 9.99	198	3.55
		Poultry. & Grain		02	2.14		(404) 562-585			2.99 - 3.19	3.18 - 8.88	198	3.55 2 o f

Source: USDA Livestock, Poultry, & Grain Market News;

(404) 562-5850

2 of 7

http://www.ams.usda.gov/market-news/livestock-poultry-grain;



USDA National Retail Report - Chicken
Advertised Prices for Chicken to Consumers at Major Retail Supermarket Outlets during the period of 03/17 thru 03/23.

(prices in dollars per pound, fresh tray-pack product unless otherwise noted)

	S	OUTH CENTRA	L U.S			SOUTHWEST (J.S.		NORTHWEST U.S.					
	(AR,	CO,KS,LA,MO,NM	I,OK,TX)			(AZ,CA,NV.UT)			(ID,MT,OR,WA,W	/Y)			
Feature Rate 1/	55.3%	of 4,900 sample	d outlets		68.3%	of 3,800 sample	d outlets		78.1%	of 1,300 sample	d outlets			
Special Rate 4/	13.3% of s	stores w/ no-price	e promotic	ns	1.7% of s	tores w/ no-price	promotio	ns	2.8% of st	tores w/ no-price	promotio	ns		
Activity Index 2/		Activity Index = 3	,355		A	Activity Index = 4	,051		A	Activity Index = 2	360			
WHOLE BIRD:	Price Range	•	Stores V	Ü	Price Range	•	Stores \	Vtd Avg 1/	Price Range	•	Stores \	Ntd Avg 1/		
bagged fryer	0.89 - 1.79		706	1.25	1.27 - 1.67		179	1.40						
cut-up frye	•													
bagged roaste	-													
Cornish (frs/frz	2)													
PARTS:	Processor Brand	Store Brand	Stores V	Vtd Avg	Processor Brand	Store Brand	Stores \	Vtd Avg	Processor Brand	Store Brand	Stores \	Ntd Avg		
Bnls/Sknls Breast														
regular pac		2.99 - 4.49	559	3.07	2.99	2.49 - 3.99	478	3.78		2.49 - 2.89	106	2.53		
value pac		1.47 - 3.99	297	2.49	1.87 - 2.59	1.77 - 3.99	1,007	2.59	1.87 - 3.99	1.77 - 2.49	1,382	2.87		
thin slice		2.89	16	2.89	2.29	2.97	71	2.86						
marinate	a	2.77 - 7.99	54	6.44		2.49	37	2.49						
Breast Tenders		4.40		4.40										
regular pac		4.49	54	4.49										
value pac	k 1.99	3.99	71	3.51										
Split, bn-in Breast														
regular pac value pac		0.99 - 1.97	452	1.71	1.99		179	1.99						
Whole Wings	2.80	1.19 - 2.39	240	1.71	1.99	1.99 - 2.99	529	2.86		2.99	682	2.99		
Leg Quarters	2.00	2.00	2.0			2	020	2.00		2.00				
tray pac	k	0.98 - 0.99	70	0.99		0.79	50	0.79						
bagge	d 0.89	0.59 - 0.77	80	0.70	1.49		129	1.49						
Legs Thighs														
regular pac		1.69	33	1.55		0.99	60	0.99	1.29		10	1.29		
value pac Drumsticks	k	0.99 - 1.79	57	1.03	1.29 - 1.49	1.77	566	1.68	1.69		43	1.69		
regular pac	k 0.99 - 1.48	1.69	64	1.28		0.89 - 0.99	70	0.98	1.29	3.59	26	2.71		
value pac		0.47 - 1.79	154	0.93	1.29 - 1.49	0.79 - 1.99	328	1.35	1.69	1.29	82	1.50		
Bnls/Sknls Thighs														
regular pac		2.49	156	2.30		1.99	28	1.99		2.49	4	2.49		
value pac	k	2.29	224	2.29		2.29 - 2.99	122	2.80		2.48	15	2.48		
9-pc Combos														
drum-thigh-breas														
drum-thigh-win		_			_				<u> </u>					
B/S Breas		2.00	12	2.00	5.99		129	5.99	1.29		10	1.29		
Tender	s													
TI Wing	s				2.80		89	2.80						
Party Wing	s 2.99		56	2.99										

Source: USDA Livestock, Poultry, & Grain Market News;

(404) 562-5850

3 of 7

http://www.ams.usda.gov/market-news/livestock-poultry-grain;



USDA National Retail Report - Chicken
Advertised Prices for Chicken to Consumers at Major Retail Supermarket Outlets during the period of 03/17 thru 03/23.

(prices in dollars per pound, fresh tray-pack product unless otherwise noted)

			ALASKA				HAWAII				
			(AK)				(HI)				
Feature Rate	1/	39.0%	% of 100 sampled	outlets		31.49	% of 100 sampled	outlets			
Special Rate	4/		tores w/ no-price		ns		tores w/ no-price		ns		
Activity Index	x ^{2/}		Activity Index =	37			Activity Index =	86			
WHOLE BIRD:		Price Range		Stores V	Vtd Avg I/	Price Range		Stores V	-		
bagge	ed fryer										
cut-u	up fryer										
bagged r	roaster										
Cornish	(frs/frz)										
PARTS:		Processor Brand	Store Brand	Stores V	Vtd Avg	Processor Brand	Store Brand	Stores V	Vtd Avg		
Bnls/Sknls Breast											
	lar pack		2.49	11	2.49						
	ue pack		3.19	11	3.19						
	n sliced arinated										
Breast Tenders	ailiateu										
	lar pack										
_	ue pack										
Split, bn-in Breast											
-											
regui valı	lar pack ue pack										
Whole Wings											
Leg Quarters											
	ay pack						1.30	30	1.30		
	bagged										
Legs Thighs											
-	lar pack										
	ue pack	1.99		2	1.99						
Drumsticks				_							
regul	lar pack						3.59	3	3.59		
valu	ue pack	1.99		2	1.99						
Bnls/Sknls Thighs											
	lar pack		3.19	11	2.10		2.00 4.00	E2	4.10		
9-pc Combos	ue pack		3.19	11	3.19		2.99 - 4.99	53	4.12		
drum-thigh	n-hreast										
drum-thig											
	Breast										
_	enders										
₽											
	Wings										
	Wings	Poultry & Grain					(404) 562 596				4 of 7

Source: USDA Livestock, Poultry, & Grain Market News;

(404) 562-5850

4 of 7

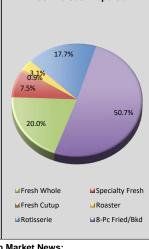
http://www.ams.usda.gov/market-news/livestock-poultry-grain;

USDA National Retail Report - Chicken Advertised Prices for Chicken to Consumers at Major Retail Supermarket Outlets during the period of 03/17 thru 03/23.

(prices in dollars per unit or per pound unless otherwise noted)

PREP	PREPARED FOODS NATIONAL SUMMARY																			
	THIS WEE	K	LAST V	VEEK	LAST	YEAR														
Footure Bate 1/	25.9% of 29,2	200	24.1% of	29,200	16.8% of	29,200			NORTH	IEAST U.	S.	SOUTH	EAST U.S		MIDWE	ST U.S.		SOUTH CE	NTRAL	U.S.
Feature Rate 1/	outlets		outle	ets	outle	ets	Feature	Rate 1/	7.2% of 5,500) sampled	doutlets	32.1% of 7,400) sampled	outlets	31.3% of 6,100	sampled	outlets	17.7% of 4,900	sampled	outlets
Activity Index 2/	10,900		9,4	14	7,92	24	Activity	Index 2/	Activity	Index = 6	51	Activity In	dex = 2,60	00	Activity Inc	lex = 3,50	4	Activity In	dex = 1,3	82
	Stores Wtd A	vg	Stores V	Vtd Avg	Stores V	Vtd Avg			price range	stores	wtd avg	price range	stores	wtd avg	price range	stores	wtd avg	price range	stores	wtd avg
ROTISSERIE:							ROTISSE	RIE:												
Whole Bird							Whole Bird	t												
< 2 lbs.	1,807	8.28	1,564	7.84	2,226	6.15		< 2 lbs.				7.99 - 8.99	1,282	8.90	4.99 - 7.99	513	6.73	7.97	12	7.97
2.1-3.0 lbs.	131	7.99	181	8.35	405	7.96	2.	.1-3.0 lbs.				7.99	77	7.99						
Whole Breast			201	7.94			Whole Bre	ast												
Leg Quarter	136	5.25	54	2.50	54	2.49	Leg Quarte	er				4.48 - 5.99	78	4.69				5.99	58	5.99
FRIED & BAKED:							FRIED & E	BAKED:												
Fried 8-Piece Mix	2,222	8.14	2,725	9.43	1,443	8.36		Piece Mix	5.97 - 8.98	163	7.63	7.99 - 11.99	506	8.14	6.99 - 11.99	976	8.30	7.99	562	7.99
Baked 8-Piece Mix	2,353	8.00	68	10.17	835	8.11		Piece Mix				7.99	459	7.99	7.99	708	7.99	7.99	526	7.99
F/B 8-Piece Dark	751	8.11	198	7.99	52	7.46		Piece Dark							7.99 - 9.99	70	8.76			
F/B 12-Piece		15.21	159	10.97	148	14.87	F/B	12-Piece				16.99	30	16.99				17.99	24	17.99
Bulk Pack (\$/piece)	118	1.74	231	0.99	1,332	0.81	-	k (\$/piece)				1.74	109	1.74	1.74	9	1.74			
Wings: bone-in	1,747	8.22	1,366	7.03	615	6.46	J -	: bone-in	6.99 - 8.99	122	8.83	8.99	39	8.99	6.99 - 9.49	234	8.61	6.99	68	6.99
boneless	741	7.82	798	7.88	91	6.24		boneless							7.49 - 7.99	703	7.81	7.99	38	7.99
Tenders	753	8.05	1,820	7.68	723		Tenders		6.99 - 8.99	359	8.37	6.98	10	6.98	5.99 - 7.49	291	7.32	8.99 - 9.99	78	9.30
Strips	16 17	4.49	25	9.43			Strips		4.00	_	4.00	4.00	40	4.00				4.49	16	4.49
Popcorn	1/	4.99	24	11.99			Popcorn		4.99	WEST U.	4.99	4.99 NORTH	10 WEST U.S	4.99	ALA	SKV		ПУ	WAII	
B			Whole	Bird	Featurin	na	Feature	Rate 1/	33.7% of 3,80		-	55.2% of 1,300			15.0% of 100 s	-	utlets	0.0% of 100 s		outlets
Prepared Cl					Prepared			Index 2/				, ·	ndex = 73						Index = (
Featuring by Category			A A					Activity Index = 1,979			Activity mack = 700			Activity Index = 45			Activity Huck - 0			

Prepared Chicken Featuring by Category												
29.3%	1.6%											
19.0%	2.8%											
■Rotisserie ■Fried ■Baked ■Win * Other = tenders, strips, and popcorn	gs ⊌ Other*											



	Popcorn	4.99	7	4.99	4.99	10	4.99						
		SOUTH	NEST U.	S.	NORTHV	VEST U.S		ALA	SKA		HA	WAII	
	Feature Rate 1/	33.7% of 3,800) sample	d outlets	55.2% of 1,300	sampled	outlets	15.0% of 100 s	ampled outlet	:S	0.0% of 100 s	ampled of	outlets
	Activity Index 2/	Activity In	dex = 1,9	979	Activity In	ndex = 739	9	Activity In	idex = 45		Activity	Index = 0)
		price range	stores	wtd avg	price range	stores	wtd avg	price range	stores wto	d avg	price range	stores	wtd avg
	ROTISSERIE: Whole Bird												
	< 2 lbs.												
	2.1-3.0 lbs.	7.99	54	7.99									
	Whole Breast												
	Leg Quarter												
	FRIED & BAKED:												
	Fried 8-Piece Mix							8.99		.99			
	Baked 8-Piece Mix		645	7.99				8.99		.99			
	F/B 8-Piece Dark	7.99	645	7.99	8.99	21	8.99	8.99	15 8	.99			
	F/B 12-Piece	12.99	54	12.99									
	Bulk Pack (\$/piece)												
	Wings: bone-in	7.99 - 8.99	581	8.30	7.99	703	7.99						
1	boneless												
	Tenders				8.98	15	8.98						
	Strips												
	Popcorn										Ī		

Source: USDA Livestock, Poultry, & Grain Market News;

(404) 562-5850

http://www.ams.usda.gov/market-news/livestock-poultry-grain;

Email: Atlanta.lpgmn@ams.usda.gov

5 of 7

USDA National Retail Report - Chicken Advertised Prices for Chicken to Consumers at Major Retail Supermarket Outlets during the period of 03/17 thru 03/23.

(prices in dollars per pound, fresh tray-pack product unless otherwise noted)

	l NIA	TIONAL SUMMA	DV	1									
							Feature Ra	ate Comparis	on				
		ECIALTY CHICK			■ Regular		% of Stores v	w/ Ads by Categ	ory Specialty		Organic		
	THIS WEEK	LAST WEEK	LAST YEAR		Псвата		Птеригеа		Бореститу		Siguine		
Feature Rate 1/	22.2% of 29,200	23.0% of 29,200	21.7% of 29,200										
i cature reate	outlets	outlets	outlets	6.7%									
Activity Index 2/	12,793	13,457	11,603										
	Stores Wtd Avg	Stores Wtd Avg	Stores Wtd Avg										
Whole Fryer	819 1.97	1,162 2.3	1,637 1.88		22.2%								
Bnls/Sknls Breast	4,247 4.85	3,779 5.12	4,254 5.24										
Breast Tenders	240 4.76	1,768 4.95	850 5.60										
Split, bn-in Breast	407 2.90	713 3.09	176 2.38			201							
Whole Wings	1,327 3.44	338 3.45	161 3.69		25.	.9%							
Leg Quarters	196 1.38	208 0.96	212 0.89			_							
Legs	83 1.13	156 5.26	182 1.09										
Thighs	1,415 2.18	2,069 2.0	1,375 1.76						69.9%				
Drumsticks	2,013 2.35	2,690 1.89	1,808 1.71										
B/S Thighs	2,046 3.87	574 4.04	948 4.58										
SPECIALTY	NORTHE	AST U.S.	SOUTHE	AST U.S.	MIDWEST	U.S.	SOUTH CEN	NTRAL U.S.	SOUTHW	EST U.S.	NORTHW	EST U.S.	
Feature Rate 1/	29.1% of 5,500	sampled outlets	29.3% of 7,400	sampled outlets	23.7% of 6,100 san	npled outlets	17.7% of 4,900	sampled outlets	7.7% of 3,800 s	sampled outlets	5.6% of 1,300 s	ampled or	utlets
Activity Index 2/	Activity Ind	ex = 3,286	Activity Ind	ex = 4,344	Activity Index :	= 2,934	Activity Ind	ex = 1,466	Activity Index = 419		Activity Inc	dex = 134	
	price range	stores wtd av	g price range	stores wtd avg	price range sto	res wtd avg	price range	stores wtd avg	price range	stores wtd avg	price range	stores v	vtd avg
Whole Fryer	1.69 - 1.99	430 1.92	1.68 - 1.99	168 1.88	1.89 - 2.49	158 2.06	1.79 - 2.49	53 2.12	3.49	10 3.49			
Bnls/Sknls Breast	3.49 - 6.49	1,057 5.44	2.48 - 6.49	2,087 4.45	3.49 - 6.99	364 4.35	3.99 - 6.49	667 5.39	4.69	11 4.69	2.99 - 4.69	31	3.87
Breast Tenders					3.49 - 3.99	84 3.75	3.99 - 6.49	126 4.66					
Split, bn-in Breast	2.19 - 5.99	183 3.54			1.99 - 2.48	98 2.27	2.48 - 2.69	110 2.53			1.99	16	1.99
Whole Wings	1.99	227 1.99				692 3.86	3.68 - 4.99	92 4.28	2.99	270 2.99	2.99	16	2.99
Leg Quarters	1.49	93 1.49				103 1.29							
Legs	4 40 4 70	407 0.4	1.29	26 1.29		48 1.02	1.29	7 1.29			1.29	2	1.29
Thighs	1.49 - 4.79	487 2.44		274 2.78		480 1.61	1.19 - 2.24	114 1.51	4.00 4.00	400 0.40	4.00 4.00	00	0.07
Drumsticks	0.99 - 3.59	521 2.47		621 2.14		488 2.03	1.59 - 3.59	156 2.60	1.69 - 4.28	128 3.46	1.69 - 4.28	69	2.67
B/S Thighs SPECIALTY	3.99 ALA	288 3.99	2.79 - 3.49 HAV	1,168 3.47	1.99 - 7.99	419 4.95	1.98 - 5.99	141 3.51					
Feature Rate 17	0.0% of 100 sa		0.0% of 100 sa										
Activity Index 2/	Activity I	'	Activity In										
Houvity indox	price range	stores wtd av		stores wtd avo									
Whole Fryer	price reinige		g processings	g									
Bnls/Sknls Breast			6.59	30 6.59									
Breast Tenders			7.99	30 7.99									
Split, bn-in Breast													
Whole Wings			6.49	30 6.49									
Leg Quarters													
Legs													
· ·			0.00 0.40	00 001									
Thighs			2.99 - 3.49	60 3.24									

Specialty products are produced from chickens raised on an all vegetable diet without antibiotics and are minimally processed. USDA Certified Organic are products grown and processed according to USDA's national organic standards and certified by USDA-accredited State and private certification organizations. For more information, visit http://www.ams.usda.gov/nop/.

2.99

4.99

30

2.99 4.99

Source: USDA Livestock, Poultry, & Grain Market News;

Drumsticks

(404) 562-5850

6 of 7

http://www.ams.usda.gov/market-news/livestock-poultry-grain;

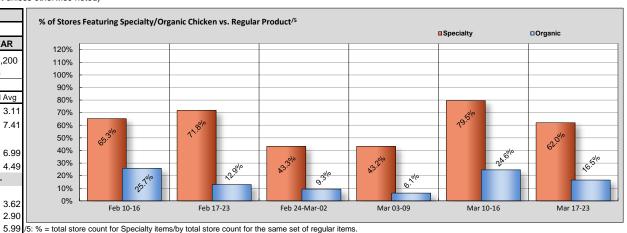


USDA National Retail Report - Chicken

Advertised Prices for Chicken to Consumers at Major Retail Supermarket Outlets during the period of 03/17 thru 03/23.

(prices in dollars per pound, fresh tray-pack product unless otherwise noted)

		NA	TIONAL	SUMMA	₹Y			
		USD	A ORGA	NIC CHIC	KEN			
	THIS W	EEK	LAST	WEEK	LAST YEAR			
Feature Rate 1/	6.7% of 2 outle	,		f 29,200 :lets		of 29,200 tlets		
Activity Index 2/	3,28	37	4,4	464	2,	853		
	Stores W	td Avg	Stores	Wtd Avg	Stores	Wtd Avg		
Whole Fryer	132	2.96	124	3.52	578	3.11		
Bnls/Sknls Breast	2,259	8.00	2,260	7.79	1,091	7.41		
Breast Tenders	174	6.77	1,133	7.99				
Split, bn-in Breast					11	6.99		
Whole Wings	424	4.99	62	5.99	12	4.49		
Leg Quarters								
Legs								
Thighs	62	3.99	302	3.20	130	3.62		
Drumsticks	190	2.83	502	2.83	792	2.90		
B/S Thighs	46	6.99	81	6.49	239	5.99		



	NORTHE	AST U.S.		SOUTHEA	ST U.S.		MIDW	EST U.S.		SOUTH CEN	TRAL U.S.	SOUTH	WEST U.S.	N	IORTHWE	ST U.S	
ORGANIC	9.3% of 5,500 s	ampled ou	tlets	7.5% of 7,400 sa	impled o	utlets	6.1% of 6,100	sampled of	outlets	3.5% of 4,900 sa	ampled outlets	6.3% of 3,800	sampled outlets	5.8% 0	of 1,300 sa	mpled o	outlets
	Activity Inde	ex = 1,363		Activity Ind	ex = 732		Activity I	ndex = 663	3	Activity Ind	ex = 169	Activity I	ndex = 241	-	Activity Ind	ex = 90	ı
Whole Fryer	2.99	62	2.99									4.49	12 4.49	1.49	- 2.99	58	2.60
Bnls/Sknls Breast	5.99 - 9.99	682	8.08	6.98 - 8.88	732	8.07	4.99 - 9.99	402	6.72	5.99 - 9.48	169 8.96	8.88 - 8.99	229 8.94		8.88	16	8.88
Breast Tenders	4.99 - 9.99	174	6.77														
Split, bn-in Breast																	
Whole Wings	4.99	209	4.99				4.99	215	4.99								
Legs																	
Thighs	3.99	62	3.99														
Drumsticks	2.24 - 3.99	174	2.86												2.49	16	2.49
B/S Thighs	41.40	2174		11414	• • • •		6.99	46	6.99								
00041110	ALAS			HAW													
ORGANIC	15.0% of 100 sa	•	tlets	2.9% of 100 sai	•	tlets											
14/1 L E	Activity In	dex = 29		Activity In	dex = 3												
Whole Fryer	7.00 0.00	00	0.54	0.00	0	0.00											
Bnls/Sknls Breast	7.99 - 8.99	29	8.51	8.88	3	8.88											
Breast Tenders Split, bn-in Breast																	
Whole Wings																	
Legs																	
=																	
Thighs																	
Drumsticks																	
B/S Thighs																	
														1			

Specialty products are produced from chickens raised on an all vegetable diet without antibiotics and are minimally processed. USDA Certified Organic are products grown and processed according to USDA's national organic standards and certified by USDA-accredited State and private certification organizations. For more information, visit http://www.ams.usda.gov/nop/.

Source: USDA Livestock, Poultry, & Grain Market News;

(404) 562-5850

7 of 7

http://www.ams.usda.gov/market-news/livestock-poultry-grain;